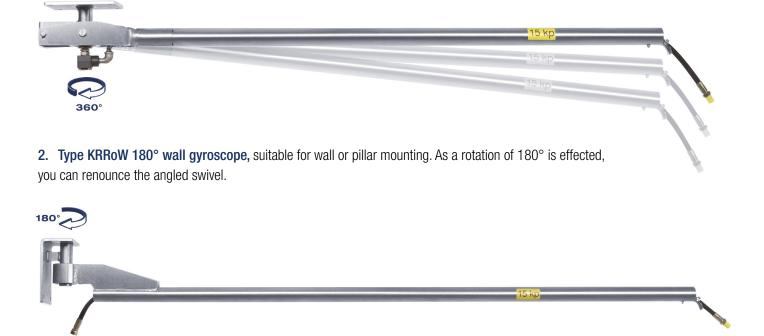
# Gyroscope type KRRoU and KRRoW

This very reliable maintenance-free stainless steel construction designed for high durability.



1. Type KRRoU 360° universal gyroscope, suitable for solo and tandem use. This type allows single as well as the mounting of two ceiling gyroscopes parallel. The arm can be inclined by 10° maximum. This enables the tandem use as well as a compensation of uneven ceilings. Long adjustment procedures can be avoided.



#### Boom:

Torsion resistant and reliable pipe made from stainless steel. The high pressure hose inside the pipe is well protected. The bend protection at the pipe outlet prevents hose damages. The elasticity of the resistant hose avoids frost damages.

## **Bearings:**

Solid, corrosion-free stainless steel construction, with two maintenance-free encapsulated ball bearings.

#### Angled swivel:

The standard angled swivel WDTH10/Al is basically equipped with a stainless steel axle. The housing consists of a hard anodized aluminium die cast alloy. All types can be supplied in stainless steel AlSI 304 upon request. The used seals are made of PTFE and EPDM. For a surcharge they are also available in Viton for chemistry.

#### **Application areas:**

Primary car wash, service station, self-service station, garages and factories. Approved for water, oil, compressed air. pH3-12



Rotation range



Angled swivel WDTH10/Al



Hose bend protection

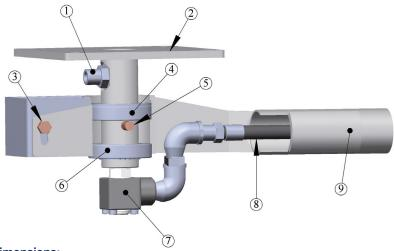


Adjustment screw

### Sectional view:

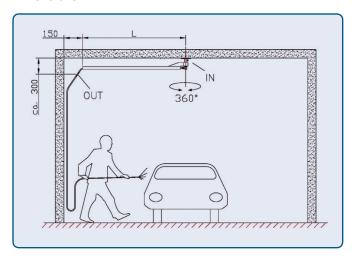
After loosening the locking screw the arm can be inclined by 10°.



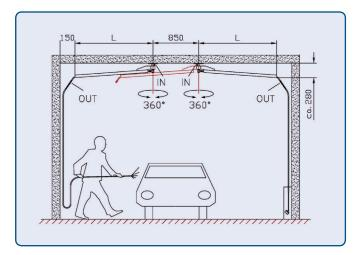


| P. | Description    |  |  |  |
|----|----------------|--|--|--|
| 1  | Water inlet    |  |  |  |
| 2  | Ceiling plate  |  |  |  |
| 3  | Locking screw  |  |  |  |
| 4  | Ball bearing 1 |  |  |  |
| 5  | Pivot point    |  |  |  |
| 6  | Ball bearing 2 |  |  |  |
| 7  | Angled swivel  |  |  |  |
| 8  | Hose           |  |  |  |
| 9  | Boom           |  |  |  |
|    |                |  |  |  |

#### **Dimensions:**



**Application example:** Standard use, boom ceiling parallely.



**Application example:** The arrangement of two gyroscopes allows very comfortable washing of vehicles. 1 gyroscope for high pressure, 1 additional gyroscope for the foam brush, ensures entire rational mobility. Minimum distance is 850mm.

## Gross price list and technical data:

| Type <b>{o}</b> | Item number | Max. length | Tensile load | Weight [kg] | Temp. [°C] | Pressure [bar] |  |
|-----------------|-------------|-------------|--------------|-------------|------------|----------------|--|
| KRRoU/145       | V10730013   | 1450 mm     | 150 N        | 9,8         | 100        | 300            |  |
| KRRoU/150       | V10730013-1 | 1500 mm     | 150 N        | 10,0        | 100        | 300            |  |
| KRRoU/155       | V10730013-2 | 1550 mm     | 150 N        | 10,2        | 100        | 300            |  |
| KRRoU/165       | V10730013-3 | 1650 mm     | 150 N        | 10,5        | 100        | 300            |  |
| KRRoU/175       | V10730013-4 | 1750 mm     | 150 N        | 10,8        | 100        | 300            |  |
| KRRoU/200       | V10730013-5 | 2000 mm     | 150 N        | 11,4        | 100        | 300            |  |
| KRRoU/250       | V10730013-6 | 2500 mm     | 150 N        | 12,7        | 100        | 300            |  |
| KRRoU/300       | V10730013-7 | 3000 mm     | 150 N        | 14,0        | 100        | 300            |  |

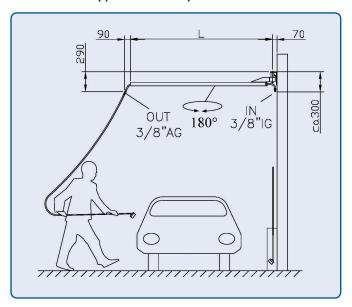
## Extent and condition of delivery:

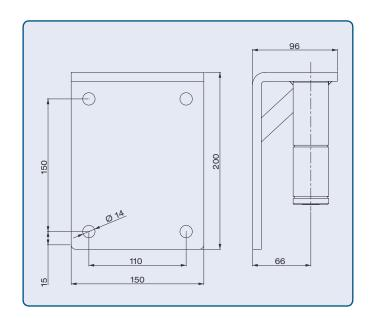
The gyroscope is entirely pre-assembled. The equipment includes a 3/8" connecting hose between angled swivel and the outlet, a set of screws and dowels for the mounting onto the wall or ceiling. The working hose up to the pistol or brush can be ordered on request.





# Dimensions & application example:





# Gross price list and technical data:

| Type<br>{ } | Item number | Max. length | Tensile load | Weight [kg] | Temp. [°C] | Pressure [bar] |  |
|-------------|-------------|-------------|--------------|-------------|------------|----------------|--|
| KRRoW/150   | V10730015   | 1500 mm     | 150 N        | 9,1         | 100        | 300            |  |
| KRRoW/175   | V10730015-1 | 1750 mm     | 150 N        | 9,8         | 100        | 300            |  |
| KRRoW/200   | V10730015-2 | 2000 mm     | 150 N        | 10,5        | 100        | 300            |  |
| KRRoW/250   | V10730015-3 | 2500 mm     | 150 N        | 11,9        | 100        | 300            |  |
| KRRoW/300   | V10730015-4 | 3000 mm     | 150 N        | 13,3        | 100        | 300            |  |

# Extent and conditions of delivery:

The gyroscope is entirely pre-assembled. The equipment includes a 3/8" connecting hose between angled swivel and the outlet, a set of screws and dowels for the mounting onto the wall or ceiling. The working hose up to the pistol or brush can be ordered on demand.



Angled swivel WDTH12/Al



Special hoses on request